AAPA 2021



Proton Pump Inhibitors

in 2021

-SURGICAL, ENDOSCOPIC AND MEDICAL OPTIONS TO ADDRESS PROBLEMS W THE OVERUSE OF PPIs. -Long term PPI addiction is a serious problem. -Long term use PPI may cause serious complications -There are many effective surgical, NOTES, medical, and nutritional solutions.

1



2

QUESTION 1

 A 33-year-old graduate student is 8 months post op from a highly selective vagotomy for acid disease. He reports his pyrosis is well controlled but he has constant fatigue and weakness. The next appropriate action is

- A. Test for serum IgA H Pylori
- B. Order a upper endoscopy and Capsule endoscopy
- C. Order a Serum B12 level
- D. Educate the patient on proper diet and lifestyle modifications



QUESTION 2

A 55 y/o M hedge fund manager with more than a 10 year history of GERD and Type I hiatal hernia returns for an annual evaluation. He reports that his reflux is well controlled with avoiding irritating foods and antacids as needed. He refuses to accept a refill of a proton pump inhibitor, sighting relief of symptoms. Physical exam is benign. Which of the following is appropriate?

- A. H Pylori breath test
- B. Continue to encourage lifestyle modifications
- C. Upper endoscopy
- D. Convert the patient to a H2RA and cryoprotection program

QUESTION 3

Which of the following would NOT be eligible for long term PPI

- use?
- A. Barrett's B. High risk PUD with NSAIDs
- C. Erosive esophagitis
- D. Chronic heartburn
- 5

True/false

4. Patients on long term PPIs require DEXA scanning, especially men _____

- 5. Short term (2-6 weeks) therapy with PPI is generally safe and well tolerated ____
- 6. H2RAs when used appropriately have many of the benefits of PPIs w less the adverse effects____
- 7. Cutting edge endoscopic techniques are effective alternatives to long term PPIs

True/False

8. Patients on PPIs are at a higher risk of gut infections, including c.diff and SIBO_____

9. When used, PPIs should be used at the lowest effective dose ____

10. In patients who are not responsive to PPIs, look for other problems ____

TODAYS HEADLINE #1 2 to 8 weeks to addiction

- Rebound acid is well documented with antacids...
- Tx w PPIs for 8 wks induces acid-related symptoms once tx is withdrawn in healthy individuals.
- >40% of healthy volunteers, who had never had acid symptoms, developed symptoms after stopping PPIs.

 Rebound acid hypersecretion (an increase in gastric acid secretion above pre-treatment levels following antisecretory therapy) has been observed within 2 wks after stopping PPIs
 A PPI can cause the very symptoms we are trying to treat!

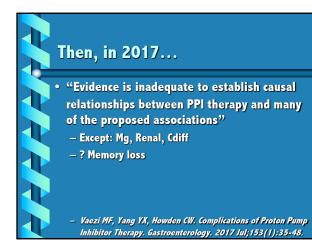
PPIs work well, maybe too well?

8

Todays headline #2

"We found that PPI use, particularly twicedaily dosing, is associated with increased odds for reporting a positive COVID-19 test, even after accounting for a wide range of sociodemographic, lifestyle, and clinical variables" C.V. Almario, MD, MSHPM

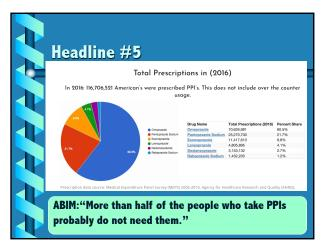
HEADLINE #3 News about long term PPIs	More research
JAMA The Journal of the Exercise Under a description incident CKD	coming
2016: Confirmed association PPIs withCKD, Progress Doubling of Serum creatinine.	sion of ESRD,
2015: PPI Therapy had increased risk of acute kidney in interstitial nephritis	ijury and acute
2015 PLOS - General Population • PPI consumption increases chances of MI In general p	oopulation also.
2014 Japan - Hypomagnesemia Cestroenterology 2014 - Log term PPI intake induces hypomagnesemia	
2013 & 2016 AHA – Circulation Circulation THE ADMA PATHWAY & PPI induced Endothelial aging.	
2011 PPI Interaction with Clopidogrel • PPI & Clopidogrel: similar CYP2 pathway, PPI reduces action by almost 45%	clopidogrel



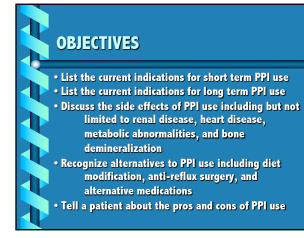
11


Headline #4 Know the LES

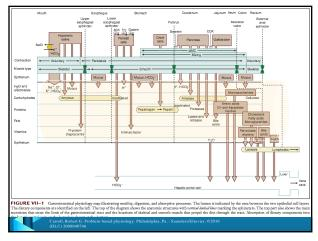
- In those with long term pyrosis, aggressively assess the LES!
- A poor functioning LES is often very amenable to fundoplication.















17

Current FDA indications for PPI

- Healing of erosive esophagitis
- Maintenance of healed EE
- Treatment of GERD
- Risk reduction for GU associated w NSAIDs
- H. pylori) eradication to reduce the risk of DU recurrence, in combination with antibiotics
- Pathological hypersecretory conditions, including Zollinger-Ellison (ZE) syndrome; and
- Short-term treatment and maintenance of DUs. — Not all PPIs are approved for every indication.

Also


• PPIs decrease dysplasia in Barrett's

19



PPIs

"Since their introduction in the late 1980s, these efficacious acid inhibitory agents have assumed the major role for the treatment of acid-peptic disorders. PPIs are now among the most widely prescribed drugs worldwide due to their outstanding efficacy and safety."



20



"PPIs are the most effective agents for the Tx of nonerosive and erosive reflux disease, esophageal complications of reflux disease (peptic stricture or Barrett's esophagus), and extraesophageal manifestations of reflux disease.

Once-daily dosing provides relief and tissue healing in 85% of patients; up to 15% of patients require twice-daily dosing. GERD symptoms recur in over 80% of patients within 6 months after discontinuation of a PPI.

Erosive esophagitis or esophageal complications, long-term daily maintenance therapy with a full-dose or half-dose PPI is usually needed. Many patients with nonerosive CERD may be treated successfully with intermittent courses of PPIs or H2 antagonists taken as needed ("on demand") for recurrent symptoms."

Long term effects of PPI?

Omeprazole	PRLOSEC is a proton purp inhibitor indicated for: PRLOSEC is a proton purp inhibitor indicated for: Treatment in adults of duodent user(1.1) and gastric ulcer (1.2) Treatment in adults and children of gastroscophageal refux disease (GERD) (1.3) and mainterance of Palling of crowice scophagits (1.4) The safety and effectiveness of PRLOSEC in pediatric patients <1 year of age have not been established. (8.4) DOSAGE AND ADMINISTRATION		
	Indication	Omeprazole Dose	Frequency
package insert	Treatment of Active Duodenal Ulcer (2.1)	20 mg	Once daily for 4 weeks. Some patients may require an additional 4 weeks
	H. pylori Eradication to Reduce the Risk of Duodenal Ulcer Recurrence (2.2) Triple Therapy:		
incert			
	PRILOSEC	20 mg	Each drug twice daily for 10
	Amoxicillin	1000 mg	days
	Clarithromycin	500 mg	-
	Dual Therapy:		
	PRILOSEC	40 mg	Once daily for 14 days
	Clarithromycin	500 mg	Three times daily for 14 days
	Gastric Ulcer (2.3)	40 mg	Once daily for 4 to 8 weeks
	GERD (2.4)	20 mg	Once daily for 4 to 8 weeks
	Maintenance of Healing of	20 mg	Once daily
2021	Erosive Esophagitis (2.5)		
	Pathological Hypersecretory	60 mg (varies with	Once daily
	Conditions (2.6)	individual patient)	
	Pediatric Patients		
	(1 to 16 years of age) (2.7) GERD And Maintenance	Weight Dose 5 < 10 kg 5 mg	Once daily
	of Healing of Erosive	10<20 kg 10 mg	Once uany
	of Healing of Erosive Esophagitis	> 20 kg 20 mg	
		- so ng	

12 Years of Age and Ol	ANT Capsules Dosage Regimen by der	Indication in Patients
Indication	Dosage of DEXILANT Capsules	Duration
Healing of EE	One 60 mg capsule once daily.	Up to 8 weeks.
Maintenance of Healed EE and Relief of Heartburn	One 30 mg capsule once daily.	Controlled studies did not extend beyond 6 months in adults and 16 weeks in patients 12 to 17 years of age.
Symptomatic Non-Erosive GERD	One 30 mg capsule once daily.	4 weeks.
Table 2. Recommended DEXILA 12 Years of Age and OI	ANT SoluTab Dosage Regimen by der	Indication in Patients
Indication	Dosage of DEXILANT SoluTab	Duration
		Controlled studies did not extend beyond 6 months in adults and 16 weeks in
Maintenance of Healed EE and Relief of Heartburn	One 30 mg tablet once daily.	patients 12 to 17 years of age.

23

PPI best practices

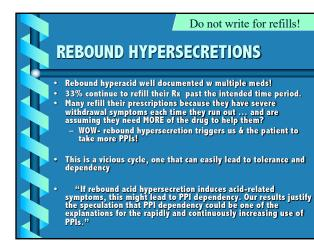
- Use to diagnosis GERD
- Shortest course of therapy
- Lowest possible dose
- Take correctly
- Endoscopy for GERD >5 yrs
- Many PPI prescriptions are unnecessary
- Close monitoring in chronic use
- Consider H2RA

Why this addiction?

- Acid rebound= increasing doses
- Undiagnosed H pylori
- Undiagnosed dysbiosis/SIBO
- Hiatal Hernia !
 - i.e. there is not too much acid, its simply in the wrong place

Only 40% of patients are happy w the results of PPI therapy *(Fass J gastroenterology104)*

25




26




- H. Pylori
- Hiatal Hernia
- SIBO/DysbiosisDiabetic gastroparesis
- Get to know the LES


- Manometry, pH probe, endoscopy and esophogram!

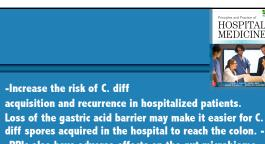














diff spores acquired in the hospital to reach the colon. --PPIs also have adverse effects on the gut microbiome. --Much PPI use in the hospital setting is not evidencebased, and PPIs can be discontinued or tapered in many hospitalized patients with ill effects

HOSPITAL MEDICINE


The longer the exposure the higher the risk.

31











 Risk of drug interactions between PPIs and medications metabolized via cytochrome P450 system.

- clopidogrel and omeprazole

35

PPIs and memory

 Prospective studies show that PPI uses had a 44% increased risk of Alzheimer's

— Mixed data

PPIs & Gut Mucosa

- Long-term PPI use causes histopathological changes
 - parietal cell protrusion into the gland lumen,
 - cystic dilation of gastric fundic glands
 - foveolar epithelial hyperplasia.
- Endoscopic examination as fundic gland polyps, hyperplastic polyps, multiple white and flat elevated lesions, cobblestone-like mucosa, or black spots.

37

PPIs & the Data

- Most on PPIs long term are older and have co-morbidities
- Studies are retrospective and observational
- Moayyedi et al Gastroenterology 2019

– N= 17,598

– RCT, DB

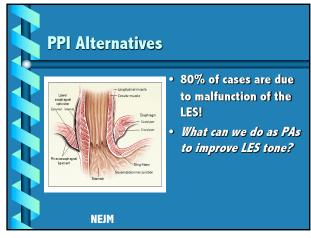
RESULTS= enteric infections higher, Cdiff double risk.

38

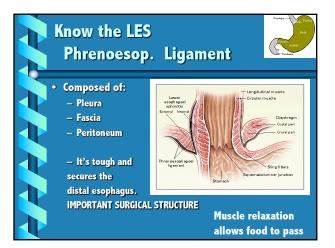
Data supports

- Monitoring long term patients
- Document H Pylori neg
- Magnesium
- DEXA
- ChemistryCalcium, BUN/Creat
- Calcium, BUN/C

– ?SIBO

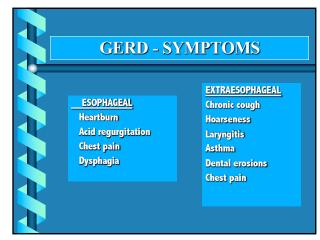






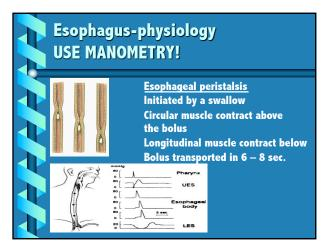


GERD Danger signs N & V Weight Loss Anemia Blood in the stool Dysphagia Long Duration Especially in >50 y/o age group

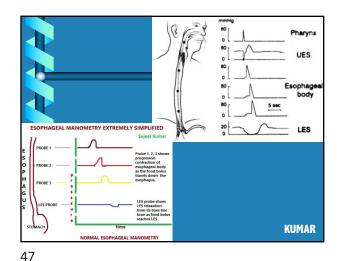




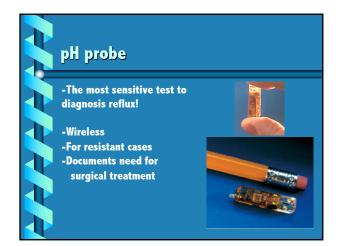












Alternatives for patients on long term PPI

49

PPI Reduction

- Start slow!
- BID to QD, then reduce am dose to lowest possible
- Skip a day on occasion
- H2RA or antacids for breakthrough
- May take months
- Make sure patient is taking correctly
- Regular coaching on diet!

50

Lifestyle Modification



- Most effective for infrequent heartburn
- Modify factors that may precipitate reflux:
 - Elevate head of bed
 - Decrease fat intake
 - Stop smoking
 - tobacco inhibits saliva, stimulates gastric acid, relaxes LES
- Avoid recumbency 3 hours after eating
- Lose weight
- Manage constipation
- Avoid tight clothing

Lifestyle Modification

- Drink aloe juice before a meal
- Avoid foods that slow gastric emptying:
 Cinnamon

 ? Prokinetics
- Decrease LES pressure:
 - Chocolate, alcohol, peppermint, coffee, maybe onions and garlic
- Irritate damaged esophageal lining:
 - Citrus juice, tomato juice, pepper

DIETS!

 Food Combining: The stomach digests foods at different rates and by using different digestive enzymes throughout the breakdown process. Eating food combos together can help eliminate bloat, reduce weight, enhance <u>nutritional</u> value and gut health.

53

GLUTAMINE

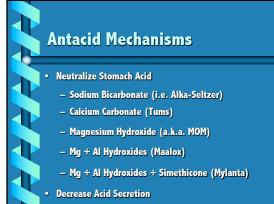
- Comprehensive support for the integrity and healthy function of the gastrointestinal lining.
- Helps heal the stomach lining and reduces symptoms of reflux
- Great if combined w Aloe!



Saccharomyces

- Restores and maintains the normal balance of intestinal bacteria
- Helps defend against harmful bacteria, viruses and fungus
- Used in acute or chronic gastroenteritis, colitis, acute diarrhea, IBS and fragile digestive tract
- Counteracts toxins produced by certain bacteria - E. Coli and C. difficile

55



Improve Stomach Resistance to Acid

56

Basic Antacids

- Calcium carbonate chews
 - 2400mg/d is maximum dose
- _ Bismuth
- Anti-microbial aspects
- Limit those with aluminum (Anon, 2007)



H2RA's

- Added to lifestyle changes and antacids
- OTC antacids relieve about 20% of patients
- Rx strength for 2-6 week trial more effective.
- Not as strong as PPI, but cheaper and less side effects!

58

Immunoglobulin G

- Trade names: ENTERAGAM, SBI Protect
- Reduces inflammation in the digestive tract, heals gut permeability
- Binds and neutralizes foreign microbes in the gut (Dysbiosis, SIBO)
- Supports lean muscle mass

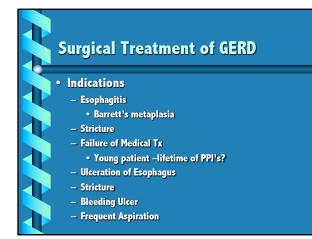
59

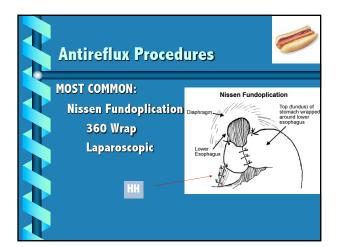
Other great ideas

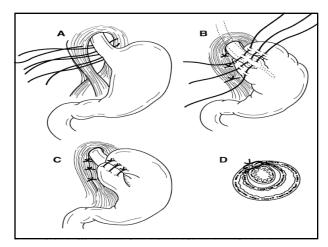
- Baking soda and water
- Sleep positioning devices

 Great for LPR
- Pancreatic enzymes w each meal
- Esophagitis
- Steroid MDI, spray on that and swallow
- H. Pylori therapy
- NEJM Mastic gum

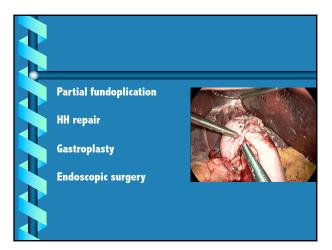


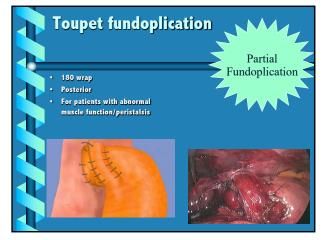


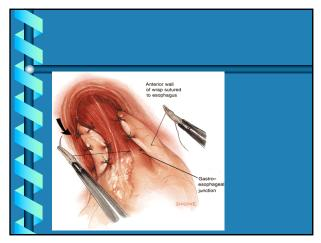





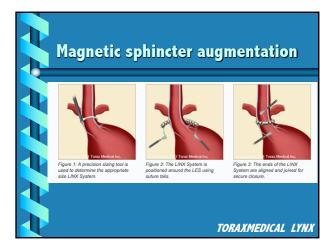















(Ann Thorac Surg 2014;98:498-505) © 2014 by The Society of Thoracic Surgeons

C THE ANNALS OF THORACIC SURGERY





71



- ICU stay > 1 week
- Occult GI bleeding > 6 d
- High dose glucocorticoid therapy (>250mg)
- Enteral feeding



48hrs

cord injury

Gl ulceration or bleeding

Traumatic brain or spinal

Severe burn (>35% of the body surface area)

within the past year



Inappropriate use of GI prophylaxis

27% - 71% patients on wards were placed on Gl PPI

56% - 70% of patients received GI PPI with no indications

55% of patients receiving inappropriate GI ppx were discharged with acid suppressive medications

Only 35% really needed it!

its". Am J Health-Syst Pharm. Vol 64

73



In summary, lessons for practice

-PPIs can cause rebound hyperacidity after 2 to 8 weeks of therapy. Use the lowest dose possible and the shortest period of time.

 Poor lifestyle choices, H. Pylori infection, and Hiatal hernias are common reasons why patients continue to have acid disease and symptoms after completing a course of PPIs
 Anti-reflux and anti-acid surgical procedures play a strong role on management of GERD cause by poor LES tone documented by pH probe

-Use PPIs: shortest dose, shortest period

74

Lessons for practice

-Utilize more aggressive dietary modification with cytoprotection and remodeling of the gut microbiome

-Several published studies show that patients taking long term PPIs have a overall increase in mortality compared to those NOT on PPIs

QUESTION 1

 A 33-year-old graduate student is 8 months post op from a highly selective vagotomy for acid disease. He reports his pyrosis is well controlled but he has constant fatigue and weakness. The next appropriate action is

- A. Test for serum IgA H Pylori
- B. Order a upper endoscopy and Capsule endoscopy
- C. <u>*Order a Serum B12 level</u>
- D. Educate the patient on proper diet and lifestyle modifications

76



QUESTION 2

A 55 y/o M hedge fund manager with more than a 10 year history of GERD and Type I hiatal hernia returns for an annual evaluation. He reports that his reflux is well controlled with avoiding irritating foods and antacids as needed. He refuses to accept a refill of a proton pump inhibitor, sighting relief of symptoms. Physical exam is benign. Which of the following is appropriate? A. H Pylori breath test

B. Continue to encourage lifestyle modifications

*C. Upper endoscopy

D. Convert the patient to a H2RA and cryoprotection program

77

QUESTION 3

Which of the following would NOT be eligible for long term PPI use?

- A. Barrett's
- B. High risk PUD with NSAIDs
- C. Erosive esophagitis
- D. <u>*Chronic heartburn</u>

True/false

4. Patients on long term PPIs require DEXA scanning, especially men

5. Short term (2-6 weeks) therapy with PPI is generally safe and well tolerated

6. H2RAs when used appropriately have many of the benefits of PPIs w less the adverse effects_

7. Cutting edge endoscopic techniques are effective alternatives to long term PPIs

79



True/False

8. Patients on PPIs are at a higher risk of gut infections, including c.diff and SIBO_

9. When used, PPIs should be used at the lowest effective dose

10. In patients who are not responsive to PPIs, look for other problems ____

80

Additional References

Dial S, Alrasadi K, Manoukian C, Huang A, Menzies D. Risk of Clostridium difficile diarrhea among hospital inpatients prescribed proton pump inhibitors: cohort and case-control studies. CMAI. 2004 Jul 6;171(1):33-8

and case-control studies. (MAJ, 2004 Jul 6;171(1):33-8 Locke GR 3rd, Talley NJ, Fett SL, Zinsmeister AR, Melton LJ 3rd (1997) Prevalence and clinical spectrum of gastroesophageal reflux: a population-based study in Olmsted County, Minnesota. Gastroenterology 112(5) Wei L, Ratnayake L, Phillips G, et al. Acid-suppression medications and bacterial gastroenteritis: a population-based cohort study. *Br J Clin Pharmacol.* 2017;83(6):1298-1308.

Young A, Kumar MA, Thota PN. GERD: A practical approach. Cleve Clin J Med. 2020 Apr;87 (4) :223-230.

Maret-Ouda J, Markar SR, Lagergren J. Gastroesophageal Reflux Disease: A Review. JAMA. 2020 Dec 22;324(24):2536-2547

Scarpignato C, Hongo M, Wu JCY, Lottrup C, Lazarescu A, Stein E, Hunt RH. Pharmacologic treatment of GERD: Where we are now, and where are we going? Ann N Y Acad Sci. 2020 Dec;1482(1):193-212

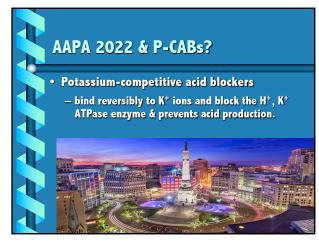


Additional references- 2

Delshad SD, Almario CV, Chey WD, Spiegel BMR. Prevalence of Gastroesophageal Reflux Disease and Proton Pump Inhibitor-Refractory Symptoms. Gastroenterology. 2020 Apr;158 (5):1250-1261.e2. doi: 10.1053/j.gastro.2019.12.014. Kim GH. Proton Pump Inhibitor-Related Gastric Mucosal Changes. Gut Liver. 2020 Apr 27.

Fass R, Zerbib F, Gyawali CP. AGA Clinical Practice Update on Functional Heartburn: Expert Review. Gastroenterology. 2020 Jun;158(8);2286-2293

82



83

THANK YOU!

- It's a wrap!
- Limit PPIs
- Restore the gut microbiome



- Remember manometry
- & pH probe
- Gerald.simons@stonybrook.edu