CURRENT AND FUTURE STATE OF CARDIOVASCULAR DISEASE AND TYPE 2 DIABETES











Prediabetes: A Primary Call To Action



"The more you prepare, the luckier you appear" -Terry Josephson









Image © PowerPoint

Faculty

Chair:

Jonathan Purnell, MD Professor of Medicine, Division of Cardiovascular Medicine Oregon Health and Science University

Speakers:

Angela Thompson, DNP, FNP-C, BC-ADM, CDCES, FAANP

Nurse Practitioner- Hendricks Endocrinology Medical Director- Diabetes Youth Foundation of Indiana Jeff Unger, MD, FAAFP, FACE Assistant Clinical Professor of Family Medicine, UC Riverside School of Medicine Director, Unger Concierge Primary Care Medical Group Director, Metabolic Studies; Catalina Research Institute

Jonathan Weber, MA, PA-C, FAAPA Assistant Professor & Associate Director of Didactic Education, Section of General Internal Medicine, Yale School of Medicine Physician Associate Program Yale Medicine, Endocrine & Metabolism Division









Disclosures

Jonathan Purnell, MD

• Novo Nordisk: Consultant, Advisory Board

Angela Thompson, DNP

• Novo Nordisk: Consultant, Focus Group

Jeff Unger, MD, FAAFP, FACE

• Novo Nordisk: Consultant, Speaker, Advisory Board, Primary Investigator; Abbott Diabetes: Consultant, Advisory Board, Speaker; Allergan: Speaker

Jonathan Weber, MA, PA-C

• Nothing to disclose









Accreditation Statements

- The AAFP has reviewed Current and Future State of Cardiovascular Disease and Type 2 Diabetes, and deemed it acceptable for AAFP credit. Term of approval is from 11/17/2020 to 11/16/2021. Credit approval includes the following session(s):
 - 1.00 Enduring Materials, Self-Study AAFP Prescribed Credit(s) Case 1 Prediabetes and Cardiovascular Risks: A Primary Call To Action.
- This activity is approved for 1.0 contact hour(s) of continuing education by the American Association of Nurse Practitioners. Activity ID# 20104576. This activity was planned in accordance with AANP Accreditation Standards and Policies.
- This activity has been reviewed by the AAPA Review Panel and is compliant with AAPA CME Criteria. This activity is designated for 1.0 AAPA Category 1 CME credits. PAs should only claim credit commensurate with the extent of their participation.
- The Endocrine Society designates this live activity for a maximum of 1.0 AMA PRA Category 1 Credit[™] and 1.0 ABIM Medical Knowledge MOC point. Physicians should claim only the credit commensurate with the extent of their participation in the activity.



We thank Boehringer Ingelheim, Lilly USA, LLC and Novo Nordisk for generously supporting this program.





Learning Objectives

At the end of the learning session, the participant will be able to:

- Discuss the epidemiology of prediabetes and diabetes.
- Review risk factors, screening tools and diagnostic criteria for prediabetes and diabetes.
- Describe the pathophysiology and complications of prediabetes.
- Analyze the relationship between prediabetes and cardiovascular disease.
- Develop and implement screening strategies for a patient presenting with prediabetes.
- Formulate an evidence-based treatment plan for patients with prediabetes including lifestyle and pharmacologic interventions.



Patient Case: Meet Lisa

- 31-year-old Hispanic female presenting for annual exam
- Medications/Supplements: None
- Medical History: Gestational diabetes mellitus (GDM) 7 years ago
- Family History: Both parents have obesity and T2DM. Mom has CKD and dad had NSTEMI at age 61
- Lifestyle:
 - Weight gain of 12 pounds over the past year
 - Works night shift as a deputy sheriff
 - Sleeps 5-6 hours/night
 - No regular exercise, nicotine, or alcohol

Image provided by © Obesity Action Coalition.



T2DM = Type 2 Diabetes Mellitus CKD = Chronic Kidney Disease NSTEMI = Non-ST-Elevation Myocardial Infarction

Physical Exam

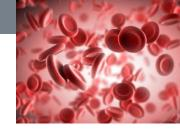
- BP: 128/82, Pulse: 84
- **BMI:** 32 kg/m²
- Waist Circumference: 38 inches
- Skin Exam: Acanthosis nigricans on neck and axilla



BP = Blood Pressure BMI = Body Mass Index

Images provided by the Endocrine Society.

Lisa's Laboratory Results



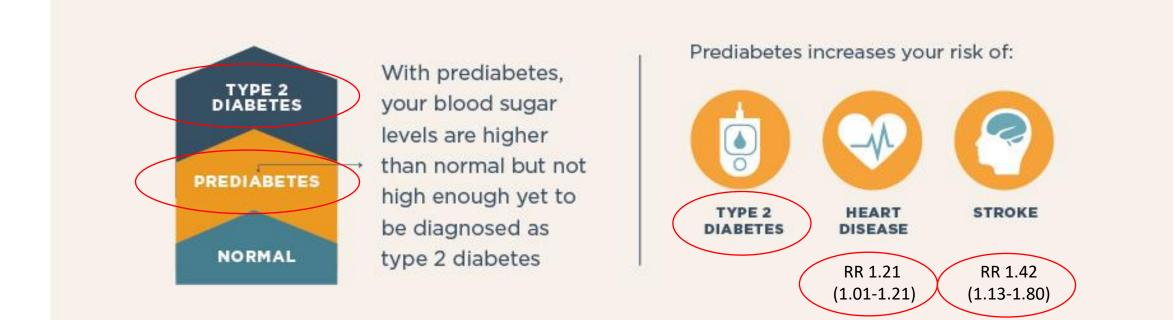
- A1C = 6.0%
 - 1 year ago A1C was 5.8%
- eGFR = 87 mL/min
- Lipids:

Total Cholesterol: 212 mg/dL	LDL-C: 134 mg/dL
Triglycerides: 234 mg/dL	HDL-C: 31 mg/dL
APO B: 121 mg/dL	Non-HDL-C: 181 mg/dL

- A1C = hemoglobin A1C
- eGFR = Estimated Glomerular Filtration Rate
 - APO B = Apolipoprotein B-100
 - LDL = Low-Density Lipoprotein Cholesterol
- HDL = High-Density Lipoprotein Cholesterol

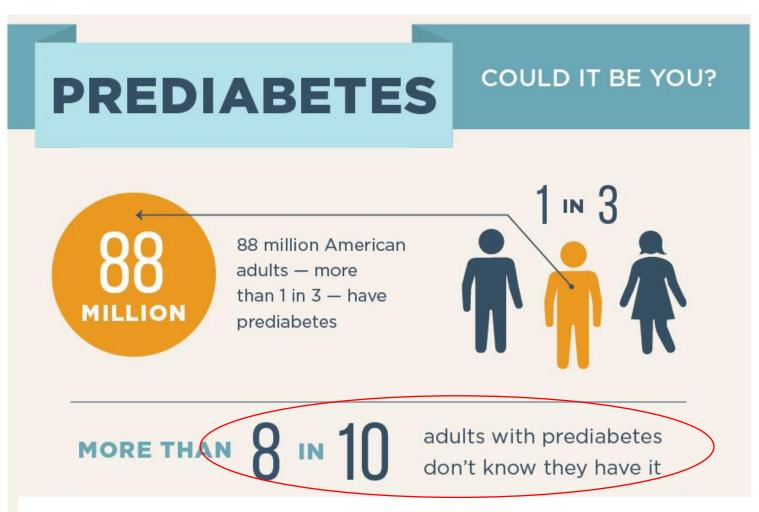
Prediabetes

First described in 1956 in the context of gestational diabetes



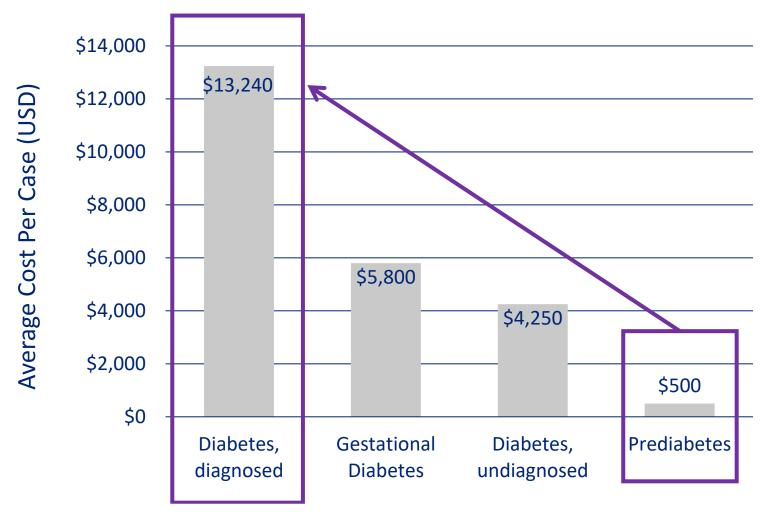
Unger J. *Diabetes Management in Primary Care*, 2nd ed. Philadelphia, PA: Lippincott, Williams & Wilkins; 2012 https://www.cdc.gov/diabetes/pdfs/data/statistics/national-diabetes-statistics-report.pdf Pay Y, et al. *Journal of Stroke and Cerebrovascular Diseases*, 2019. 28:683- 692. *Endocrine Practice*, 2018; 24 (11)

Prevalence



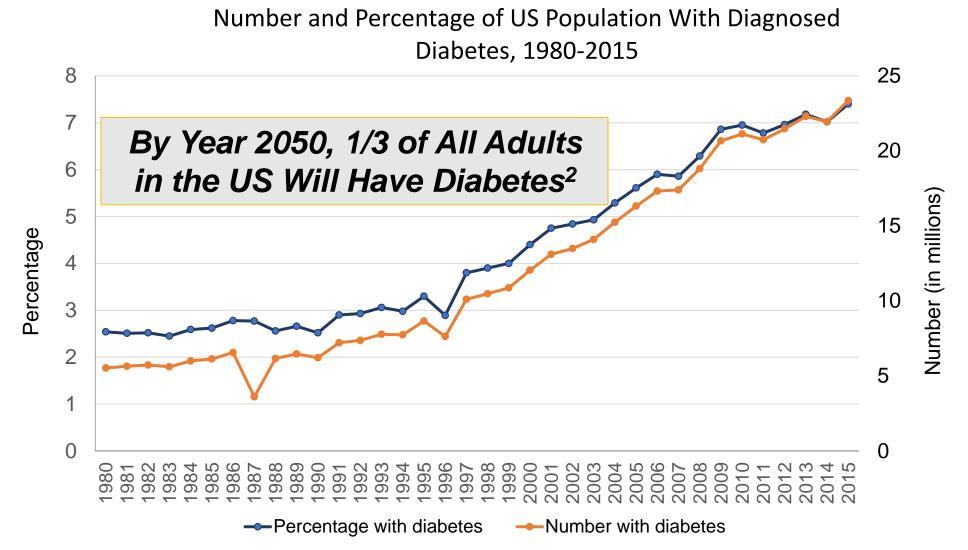
Unger J. *Diabetes Management in Primary Care*, 2nd ed. Philadelphia, PA: Lippincott, Williams & Wilkins; 2012 https://www.cdc.gov/diabetes/pdfs/data/statistics/national-diabetes-statistics-report.pdf

Economic Burden of Hyperglycemia



Dall TM, et al Diabetes Care. 2019;42:1661-68

Bad News: The Diabetes Epidemic Starts with Prediabetes



CDC's Division of Diabetes Translation. United States Diabetes Surveillance System available at http://www.cdc.gov/diabetes/data

The Good News

- Early intervention can reduce incidence and prevalence rates of complications associated with the disorder, reduce cost and improve long-term quality of life
- 90% of all pre-diabetes and diabetes management occurs within the primary care setting

Screening Criteria: Adults

- Age \geq 45 years
- Family history of T2D
- History of gestational diabetes or delivery of a baby weighing more than 4 kg (9 lb)
- PCOS, acanthosis nigricans, NAFLD
- Hypertension (BP > 140/90 mm Hg or therapy for hypertension)
- Sleep disorders⁺ in the presence of glucose intolerance
- History of cardiovascular disease (CVD)
- Medication use:
 - Antipsychotic therapy
 - Chronic glucocorticoid exposure
- Screen at-risk individuals with glucose values in the normal range every 3 years
- Consider annual screening for patients with 2 or more risk factors

*At-risk BMI may be lower in some ethnic groups; consider using waist circumference. [†]Obstructive sleep apnea, chronic sleep deprivation, and night shift occupations.

Am Fam Physician. 2016 Jan 15;93(2):103-109.

- Member of an at-risk racial or ethnic group: Asian, African American, Hispanic, Native American, and Pacific Islander
- BMI 25-29.9 kg/m² plus other risk factors* or BMI ≥ 30 kg/m²
- Increased waist circumference (race specific)
- Dyslipidemia
 - HDL-C < 40 mg/dL (Male) or < 50 mg/dL (Female)
 - Triglycerides > 150 mg/dL
- Fasting glucose > 100 mg/dL

IFG = Impaired Fasting Glucose; IGT = Impaired Glucose Tolerance; NAFLD = Nonalcoholic Fatty Liver Disease; PCOS = Polycystic Ovary Syndrome

Screening Criteria: Children

Consider for all children who are overweight and have <u>2</u> of any of the following risk factors:

- Family history of type 2 diabetes in first- or second-degree relative High-risk race/ethnicity
- Signs of insulin resistance or conditions associated with insulin resistance
- Maternal history of diabetes of GDM during child's gestation

Begin screening at age 10 years or onset of puberty Screen every 3 years A1C test is recommended for diagnosis in children

Adapted from ADA. Testing for Diabetes in Asymptomatic Patients. *Diabetes Care.* 2014;37(suppl 1):S17-18.

Diagnostic Criteria

Test	Normal	Prediabetes
Fasting Plasma Glucose (FPG)	< 100 mg/dL IFG	100-125 mg/dL
2 Hour Plasma Glucose (PG)	< 140 mg/dL IGT	140-199 mg/dL
A1C	< 5.6%	5.7 to 6.4% For screening of prediabetes [†]

⁺A1C should be used only for screening prediabetes. The diagnosis of prediabetes, which may manifest as either IFG or IGT, should be confirmed with glucose testing.

In all cases, the diagnosis should be confirmed on a separate day by repeating the glucose or A1C testing. When A1C is used for diagnosis, follow-up glucose testing should be done when possible to help manage diabetes mellitus.

AACE. Endocrine Pract. 2010;16:155-156

IFG = impaired fasting glucose IGT = impaired glucose tolerance

Patient Case: Back to Lisa

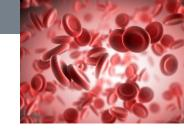
- 31-year-old Hispanic female presenting for annual exam
- Medications/Supplements: None
- Medical History: Gestational diabetes mellitus (GDM) 7 years ago
- Family History: Both parents have obesity and T2DM.

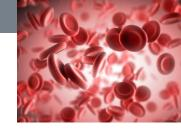
Mom has CKD and dad had NSTEMI at age 61

•

- Lifestyle:
 - Works night shift as a deputy sheriff
 - Sleeps 5-6 hours/night
 - No regular exercise, nicotine, or alcohol
- **PE**:
 - Weight gain of 12 lbs over the past year
 - Waist circumference > 35 in
 - Acanthosis nigricans on neck and axilla

- LAB DATA:
 - A1C = 6.0% (1 year ago A1C was 5.8%)
 - Mixed hyperlipidemia: Elevated TC, LDL, TG & low HDL





Patient Case: Faculty Discussion

How might you first engage Lisa about her diagnosis? How would you advise this patient regarding disease progression and risk modification?

Would you recommend any additional testing?

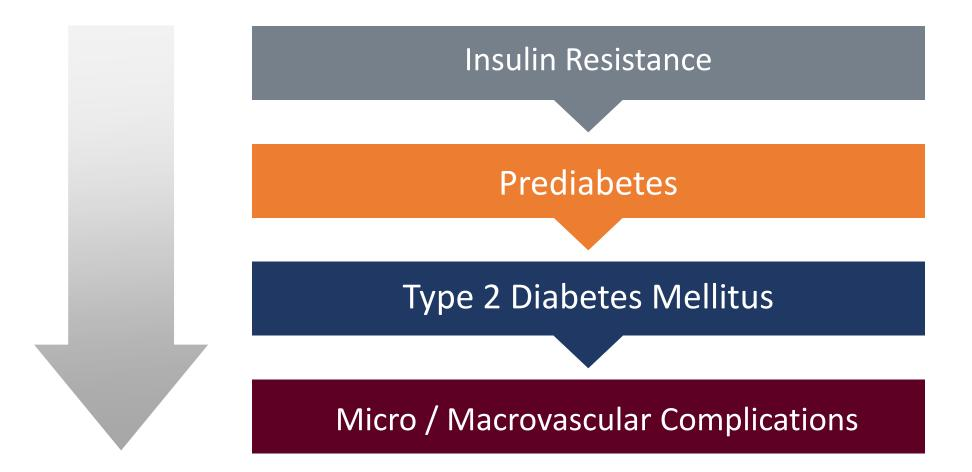




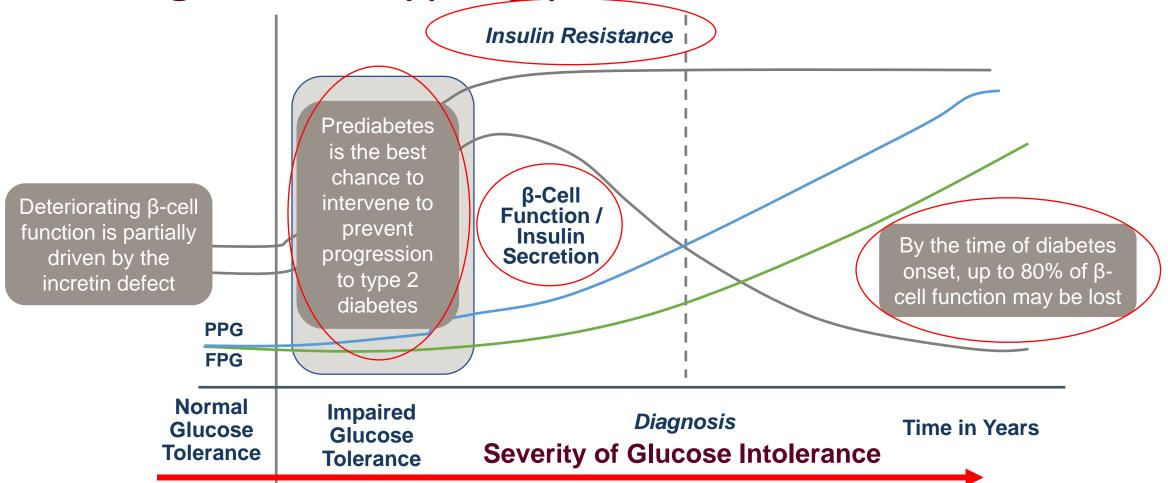




Making the Connection: Prediabetes to Diabetes



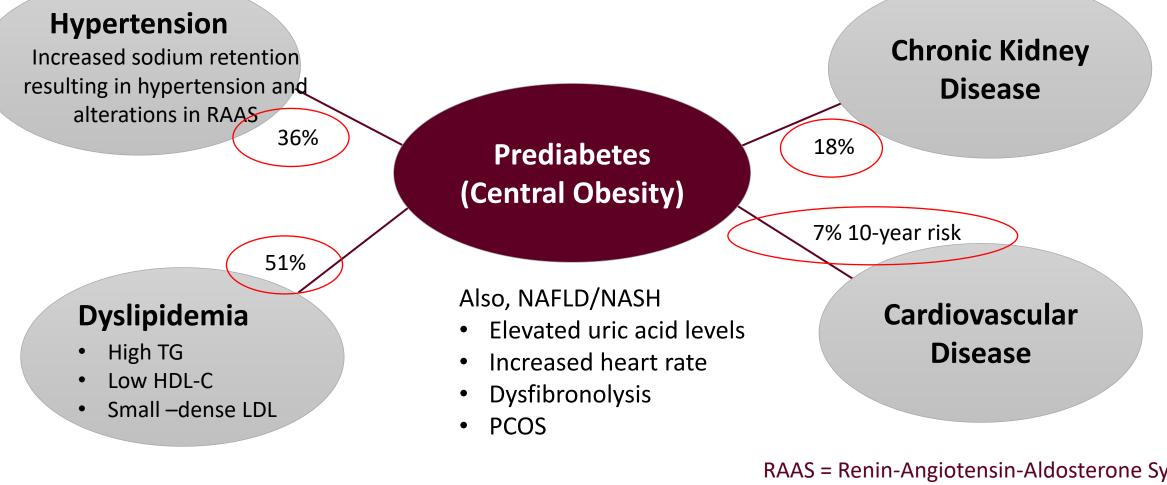
Progressive β-Cell Dysfunction Is a Key Driver of Progressive Hyperglycemia in T2DM



Defronzo RA. *Diabetes.* 2009;58:773-795. 2. Fehse F, et al. *J Clin Endocrinol Metab.* 2005;90:5991-5997. Adapted from Kendall DM, et al. *Am J Med.* 2009;122(6 Supp):S37-S50.

PPG = postprandial plasma glucose

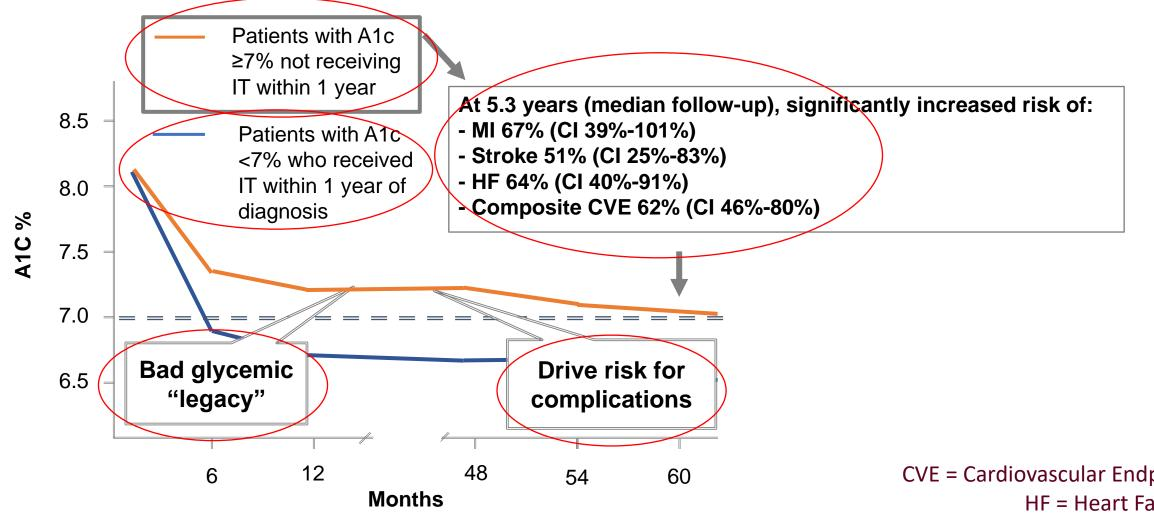
Prediabetes and Prevalence of Comorbidities



Ali, MK, et al. Cardiovascular and renal burdens of prediabetes in the USA; analysis of data from serial cross-sectional surveys, 1988-2014. *Lancet Diabetes Endocrinol*. 2018: 6:392-403

RAAS = Renin-Angiotensin-Aldosterone System NAFLD = Non-Alcoholic Fatty Liver Disease NASH = Nonalcoholic Steatohepatitis

Consequences of Delayed Intervention

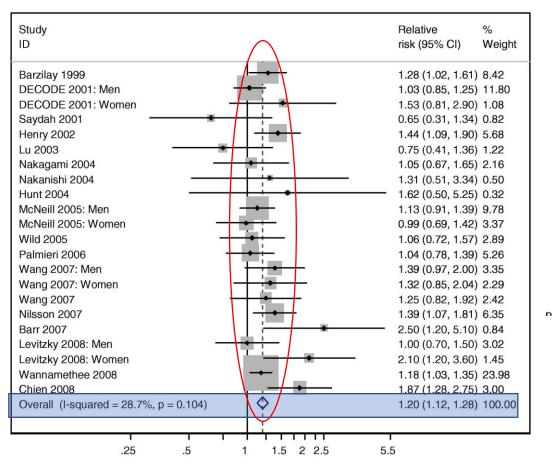


Adapted from Paul S et al. *Cardiovasc Diabetol* 2015;14:100

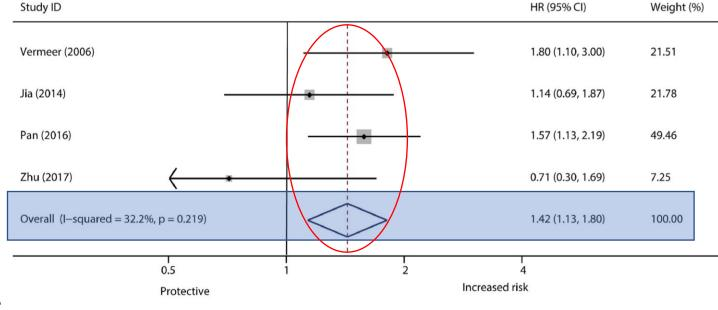
CVE = Cardiovascular Endpoint HF = Heart Failure IT = Intensive Treatment MI = Myocardial Infarction

Pre-DM & CVD and Stroke Risk

↑ 20% RR for CV Outcomes



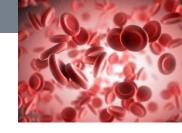
1 42% HR for Stroke



Pan Y, et al. J Stroke Cerebrovasc Dis. 2019. 28:683-92.

```
RR = Relative Risk
HR = Hazard Ratio
```

Permissions purchased from Ford ES, et al. J Am Coll Cardiol. 2010; 55: 1310-17



Patient Case: Faculty Discussion

What interventions might you recommend at this time and what are considered "best practice" strategies? What pharmacological interventions would you recommended based on current guidelines or emerging evidence?

How does patient preference weigh into this shared decision making?

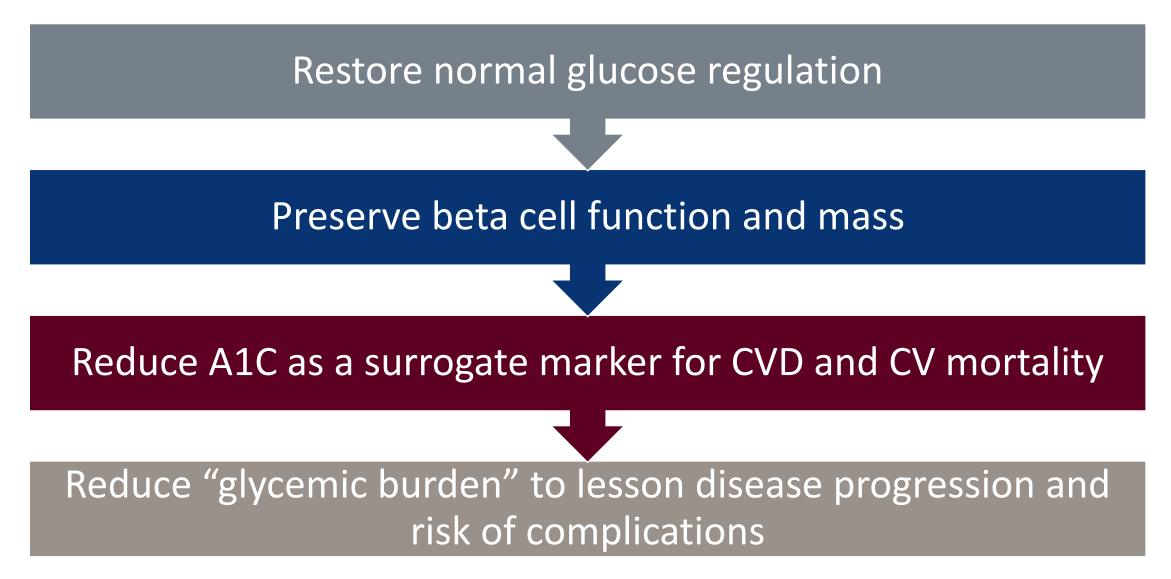






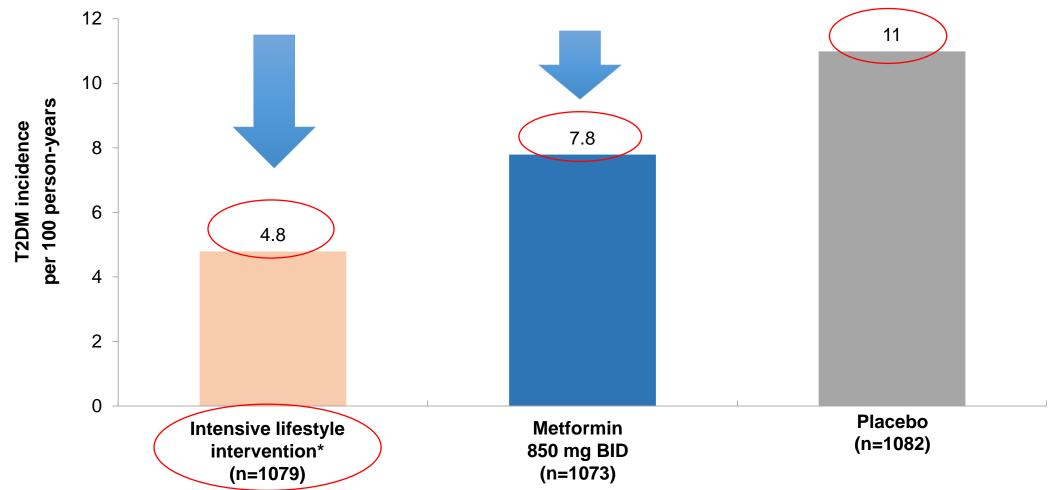


Treatment Considerations



Lifestyle Activity/Exercise Healthy Eating Weight Loss

DPP: Lifestyle Interventions & Diabetes Incidence



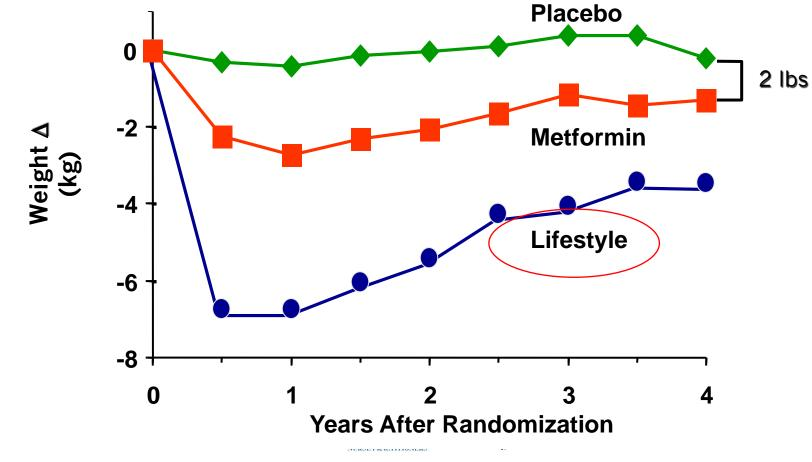
*Goal: 7% reduction in baseline body weight through low-calorie, low-fat diet and ≥150 min/week moderate intensity exercise.

DPP Research Group. N Engl J Med. 2002;346:393-403.

DPP = Diabetes Prevention Program

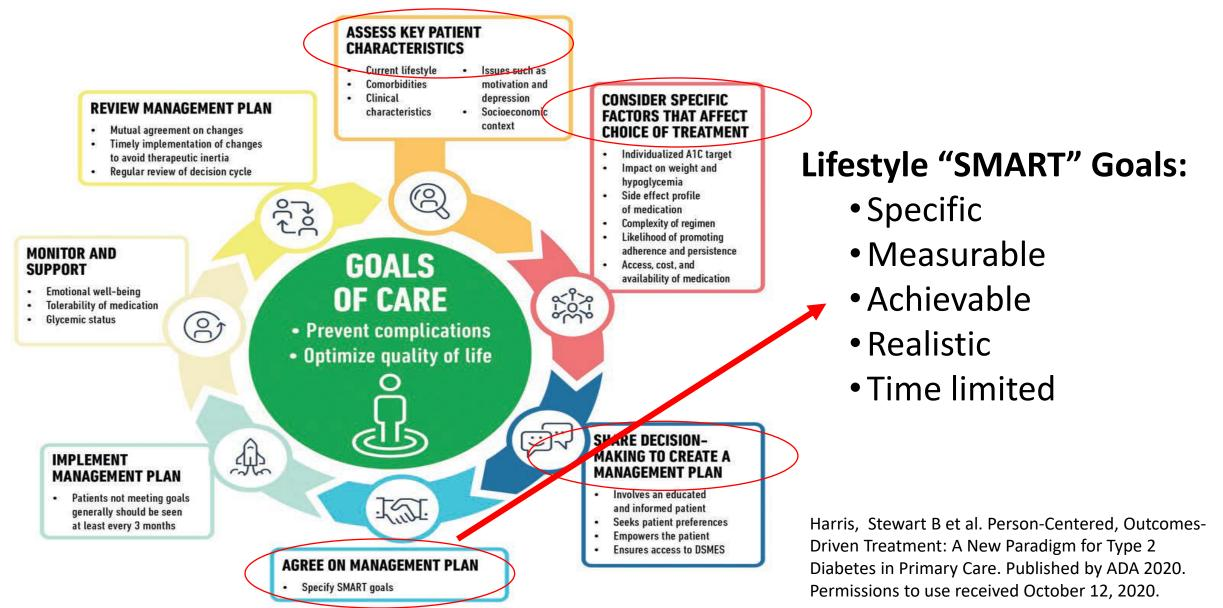
Diabetes Prevention Program: Mean Weight Change

Lifestyle intervention with weight loss and exercise was most effective way of reducing progression from prediabetes to clinical diabetes in the Diabetes Prevention Program (DPP)



Adapted from: Knowler WC, et al. N Engl J Med. 2002;346:393-403.

ADA/EASD Management Decision Cycle



Lifestyle Medicine – "The Secret Sauce"

The evidence-based practice of assisting individuals and families to adopt and sustain behaviors that can improve health and quality of life.



Lianov L, Johnson M. Physician Competencies for Prescribing Lifestyle Medicine. *JAMA*. 2010;304(2):202–203. doi:10.1001/jama.2010.903

Lifestyle Recommendations: Activity/Exercise

- Structured lifestyle interventions that include at least 150 min/week of physical activity and dietary changes resulting in weight loss of 5%–7% are recommended to prevent or delay the onset of type 2 diabetes in populations at high risk and with prediabetes.
- Daily exercise, or at least not allowing more than 2 days to elapse between exercise sessions, is recommended to enhance insulin action.
- Adults with type 2 diabetes should ideally perform both aerobic and resistance exercise training for optimal glycemic and health outcomes.
- Children and adolescents with type 2 diabetes should be encouraged to meet the same physical activity goals set for youth in general.

Diabetes Care 2016 Nov; 39(11): 2065-2079.

Principles of Healthy Eating

General	Don't skip meals and keep serving sizes consistent Portion control is the key
Carbohydrates	Healthy carbohydrates (fresh fruits/vegetables, legumes, whole grains) Target 7-10 servings per day
Fats	Healthy fats (avocado, certain plant oils, fish) Limit saturated fats (butter, fatty red meats, tropical plant oils, fast foods) & trans fat Choose fat-free or low-fat dairy products
Proteins	Consume protein foods with low saturated fats (fish, egg whites, beans) Limit processed meats
Micronutrients	Recommended vitamin supplements for patients at risk of insufficiency or deficiency Routine supplementation is not necessary

Grams J, et al. *Curr Obes Rep*. 2015 Jun;4(2):287-302. doi: 10.1007/s13679-015-0155-x

Information Gathering: Assessing "Lifestyle Vitals"

Suggested key questions on assessing baseline activity, diet & engaging in goal setting

- How much physical activity do you engage in each week?
- What other kinds of activity/exercise do you do each week?
- What do you think stops you from being active or exercising?
- How many meals and/or snacks do you eat in a day?
- Do you skip any meals?
- Do you take any supplements?
- How many meals a week to do you eat out?

Back to Lisa: Lifestyle Analysis


- Married with 2 children ages 7 and 11
- Works overnight shift from 6pm–6am and sleeps 5-6 hours
- No regular exercise and unable to find time for exercise with home and work responsibilities
- Consumes regular soda 3-4 times a day
- Eats 2 meals a day
 - Largest meal in the evening at 4-5pm with family before heading to overnight work
 - Usually picks up fast food on her way home from work at 7-8am before going to sleep for the day
- Goes out to eat 3-4 times a week for convenience

Lifestyle Recommendations: Healthy Eating

- Use visual tools such as healthy plate method
- Emphasize portion control
- Provide simple/quick methods or tips for improving nutrition
- Dispel misconceptions
- Help set realistic yet specifics goals (1-2 changes at a time)
- Provide various resources through internet sites, applications or written recommendations

Plate Portions

- Half plate of fruits & vegetables
 - Focus on whole fruits
- Half plate of grains & protein
 - Focus on whole grains
 - Vary the protein
 - Seafood, beans, peas, nuts, seeds, soy products, eggs, lean meats & poultry
 - Move to low fat or fat free milk
- Drink water; avoid soda or sugary drinks



https://www.choosemyplate.gov

Portion Size Examples

ltem	Portion Size	ltem	Portion Size
	1 teaspoon		¼ cup
	1 tablespoon		1 cup
	3-4 ounces	maree	2 cups

Images © PowerPoint

Eat These Foods MORE Often

Eat These Foods LESS Often

	starchy etables	leafy greens, green beans, cucumbers, carrots, cauliflower, brussel sprouts	Added Sugar	candy, calorie containing drinks, baked goods and desserts
Lean	Protein	fish (salmon, tuna, cod, catfish, trout), chicken, turkey, eggs, nuts and soy foods	High Fat Meats	beef, ribs, bacon, sausage, deli and processed meats like salami, bologna and hot dogs
Healt	hy Fats	plant-based oils like vegetable, olive or canola	High Saturated Fat	butter, lard, tropical oils (coconut, palm) ice cream and desserts
Fi	ruit	small piece like apple, orange, peach or pear small cup of berries	Salty Snacks	potato chips, French fries, pickles, canned soups and table salt



ADCES Self-care behaviors: Healthy eating. Retrieved from <u>https://www.diabeteseducator.org/living-with-diabetes/aade7-self-care-behaviors</u>

Options for Healthier Cooking

- Marinate your proteins with herbs and spices for more flavor
- Bake, broil, or stew meals and fish instead of frying
- Use nonfat or low-fat salad dressings, mayonnaise and margarine
- Use nonfat or 1% mild and low-fat cheeses
- Grill, roast, or steam vegetables instead of cooking them in butter or oil, and add herbs and spices like cumin, garlic, cilantro, and chili powder for more flavor

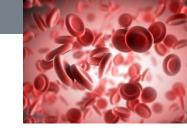
Prediabetes Diet Misconceptions

- People with prediabetes should be on a special diet
- People with prediabetes can't consume white starchy foods (bread, potatoes, pasta)
- People with prediabetes can't eat chocolate or sweets
- People with prediabetes need to avoid foods that contain "sugar"
- People with prediabetes can eat all of the meat and fat they want since they don't contain carbohydrates

Lifestyle Recommendations: Weight

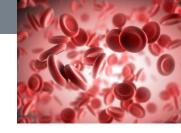
F YOU WEIGH:	LOSING 5-10% IS:	 Maintaining health weight a 	
150 POUNDS	8 TO 15 POUNDS	recommendation	
175 POUNDS	9 TO 18 POUNDS		
200 POUNDS	10 TO 20 POUNDS	 Weight loss for those overw 	
225 POUNDS	11 TO 23 POUNDS	 5-10% of total body weight 	
250 POUNDS	13 TO 25 POUNDS		
300 POUNDS	15 TO 30 POUNDS		
	150 POUNDS 175 POUNDS 200 POUNDS 225 POUNDS 250 POUNDS	175 POUNDS 9 TO 18 POUNDS 200 POUNDS 10 TO 20 POUNDS 225 POUNDS 11 TO 23 POUNDS 250 POUNDS 13 TO 25 POUNDS	

- h weight as general
- ose overweight & obese



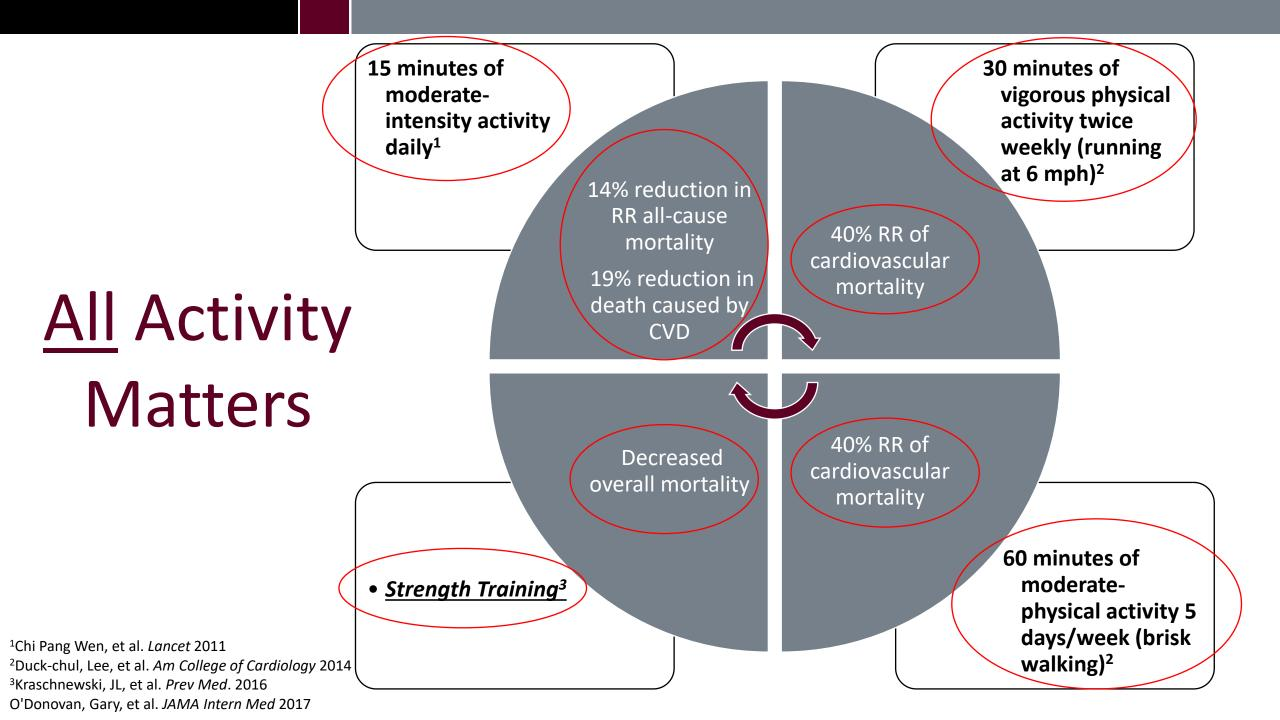
Back to Lisa: Lifestyle Recommendations

- Cut soda down to 1 a day and replace the rest with water, flavored water, or carbonated water
- Drink full glass of water before sitting down to eat a meal
- Start tracking your food with apps or logging
- Limit starchy vegetables to ¼ of your plate
- Avoid going back for 2nd helpings
- Consume 1/2 order when out to eat
- Add more activity in your daily routine
 - Park in farther parking spaces
 - Take stairs instead of elevator
 - Walk or some additional form of activity 10 mins a day or get 5,000 steps a day



Back to Lisa: 6 Week Follow-Up

- A1C is 5.8% and has lost 3 pounds
- Walking 5,000 steps a day
- Cut out drinking soda and now eating breakfast at home
- Not sure how to cook for family and still lose weight/meet goals
- Wanting to lose more weight but feels hungry all of the time
- Wanting information on tools to help track nutrition and structured exercise program options



RX	
NAME	AGE
ADDRESS	DATE

- Add 2-5 mins each week to your walking routine to reach 10,000 steps a day most days of the week
- 2. Take a 5-10 mins walk at work when able
- 3. Walk or march in place during commercials when at home

Low-Calorie Snack Options

- 1 cup blueberries with 2 tablespoons whipped topping
- 1 block dark chocolate, or three squares
- 1/2 frozen banana dipped in two squares melted dark chocolate
- 1/2 cup sunflower seeds
- 20 pistachios or 13 almonds
- 1 small latte with skim milk
- 6 cups microwave popcorn
- 1 small nonfat blueberry smoothie
- 1 cup tomato soup
- 10 baked pita chips with 1/4 cup salsa

- 1 small oatmeal cookie
- 2 medium kiwis
- 3 tablespoons hummus
- 1/2 cup fat-free yogurt
- 1 slice raisin bread
- 1 medium apple
- 1 orange
- 1 cup strawberries
- 1 stick low-fat string cheese
- 8 baby carrots with one tablespoon dip
- 1/2 apple (sliced) with 1 teaspoon natural peanut butter
- 1 small sliced avocado

Lisa's Treatment Plan

- Burn 500 more calories daily than you consume
 - Add 2-5 mins/wk to walking routine for 10,000 steps/day goal
 - Take a 5-10 mins walk at work when able
 - Walk or march in place during commercials when at home
 - Use soup cans, milk jugs, or weight gym bag to add resistance activities
- Use application to track foods/activity
- Weigh daily and record
- Use lo-calorie snacks to prevent hunger between meals
- Refer to Certified Diabetes Educator (CDE) for more structured program and follow-up

Lifestyle Resources

Applications

- CalorieKing ®
- MyFitness pal ®
- MyPlate Calorie Counter ®
- Pacer Pedometer ®
- DeckWorkout ®
- 30 day fitness ®
- Home Workout ®
- Map My Walk ®

Website Resources

- <u>https://www.diabeteseducator.org</u>
- https://www.choosemyplate.gov/
- <u>https://www.cdc.gov/diabetes/prev</u> ention/resources/curriculum.html
- <u>https://diabetes.org/diabetes</u>

Diabetes Education Programs

- Assist in developing customized plans
- Provide patients tools & ongoing support
- Improve diabetes outcomes including CVD risk reduction
- Covered by most commercial healthcare plans, Medicare & Medicaid
- Find a Diabetes Education Program in Your Area <u>Association of Diabetes Care and Education Specialists</u>

Diabetes Educ. 2016 Dec;42(6):678-685.

Weight loss of 5% of more

Diabetes Education

A1C reduction of 0.5-1% ↓ depression
 scores, BMI,
 LDL, &
 triglycerides

Patient Educa Couns. 2016 Jun;99(6):926-43. Popul Health Manag.2019; 22 (6): 522-528

FOUR CRITICAL TIMES FOR DIABETES SELF-MANAGEMENT EDUCATION AND SUPPORT SERVICES

Four Critical Times to Provide & Modify Diabetes Self-Management Education and Support (DSMES)

Powers MA, Bardsley JK et al. *Diabetes Self-management Education and Support (DSMES) in Adults with Type 2 Diabetes: A Consensus Report* of the ADA, ADCES, AND, AAFP, AAPA, AANP, APhA. The Diabetes EDUCATOR. Volume 46, Number 4, August 2020.



Summary

- Prediabetes should be assessed and managed within primary care
- Prediabetes can progress to clinical diabetes and result in both microvascular and macrovascular complications
- Managing cost of prediabetes is minimal compared with cost of treating long term complications
- Management strategies should focus on:
 - Shared-decision making encouraging "progress over perfection"
 - Lifestyle Medicine interventions (activity, nutrition and weight loss)
 - Pharmacologic interventions (when appropriate)
 - Routine follow-up









Resources

• ADA Standards of Care in Diabetes – 2020

https://care.diabetesjournals.org/content/diacare/suppl/2019/12/20/43.Supplement_1.DC1/Standards_of_Care_2020.pdf

• American Association of Diabetes Educators - Heart Disease & Diabetes Prevention

https://www.diabeteseducator.org/docs/default-source/living-with-diabetes/tip-sheets/cardiovasculardisease/cvdprevention.pdf?sfvrsn=12

• Harvard School of Medicine – Institute of Lifestyle Medicine

https://www.instituteoflifestylemedicine.org/

• American Heart Association - Diet and Lifestyle Recommendations

https://www.heart.org/en/healthy-living/healthy-eating/eat-smart/nutrition-basics/aha-diet-and-lifestyle-recommendations

• CDC - Physical Activity Basics

https://www.cdc.gov/physicalactivity/basics/index.htm

• Diabetes Education Programs in US

https://www.diabeteseducator.org/living-with-diabetes/find-an-education-program

Diabetes Cost Savings Program

https://www.diabeteseducator.org/docs/default-source/practice/educator-tools/insulin-cost-saving-resources-3-4-19.pdf?sfvrsn=2