

## Objectives

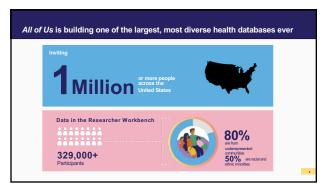
During today's presentation, we will


- Learn about different the data available
- Explore the Research Hub
- Examine the steps for registration
- See how to start a research project on the Workbench

2





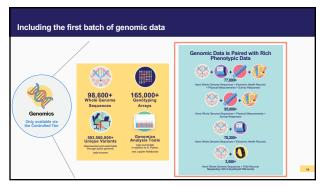







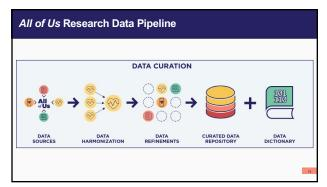
Participants included in All of Us research data are diverse.		
Underrepresented in Biomedical Research (UBR) Categories	Curated Data (% out of 372,380 participants)	
At least one UBR	78%	
Non-white race or Hispanic/Latino ethnicity	44%	
Age >= 65	24%	A A A
Less than GED	9%	
Annual Income <=\$25k	26%	
Sexual and Gender Minorities	10%	
Rural Location	7%	3

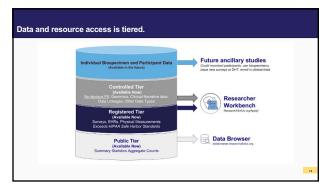


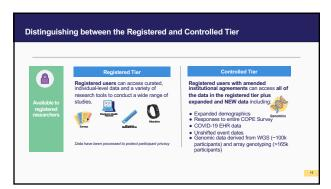




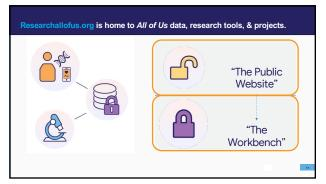




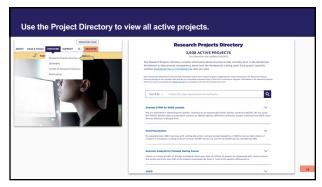


















**Exploring the Data - The Data Browser & Survey Explorer** 









