

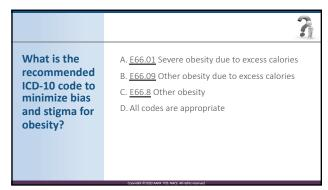
Diagnose Obesity and Document the Diagnosis in the Medical Record

4

# The Importance of Screening For and Diagnosing Obesity The first step to addressing a disease is recognizing and diagnosing it The lack of a formal obesity diagnosis, as well as the lack of clarity when obesity is discussed or diagnosed, is a barrier to obesity management The lack of a formal obesity diagnosis, as well as the lack of clarity when obesity is discussed or diagnosed, is a barrier to obesity management The lack of a formal obesity diagnosis, as well as the lack of clarity when or "Obesity" Diagnosis in Medical Records Always Of the 31% of healthcare professionals who did not say always or most of the lime, 40% reported providing a verbal diagnosis to their patients

5





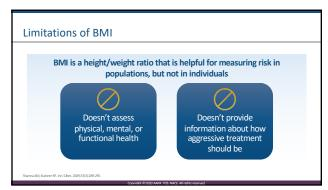
### ICD-10 Coding: Obesity Management Codes When coding for obesity, code for both the obesity diagnosis as well as $\ensuremath{\mathsf{BMI}}$ E66.0 Obesity due to excess calories E66.0 Severe obesity due to excess calories E66.0 Other obesity due to excess calories These codes are stigmatizing and should be avoided if possible Obesity codes: • <u>E66.1</u> Drug-induced obesity • E66.3 Overweight • E66.8 Other obesity -• E66.9 Obesity, unspecified

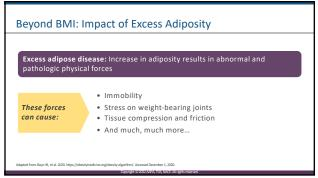
8

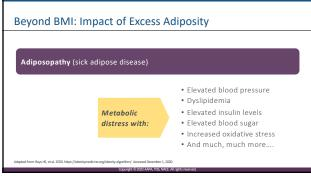
### **ICD-10 BMI Codes**

- <u>Z68.2</u> Body mass index (BMI) 20-29, adult – <u>768 25-29 9</u> Body mass index (BMI) 25.0-29.9, adult
- Z68.3 Body mass index (BMI) 30-39, adult - <u>768 30-768 39</u> Body mass index (BMI) 30.0-39.9, adult
- $\underline{\text{Z68.4}}$  Body mass index (BMI) 40 or greater, adult

  - 768.41 Body Mass index (BMI) 40.0-44.9, adult 768.42 Body mass index (BMI) 40.0-44.9, adult 768.43 Body mass index (BMI) 50-59.9, adult 768.44 Body mass index (BMI) 60.0-69.9, adult 768.44 Body mass index (BMI) 70 or greater, adult



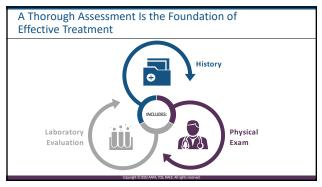




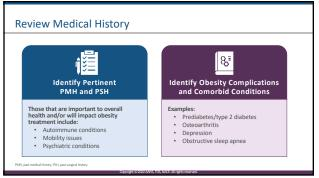


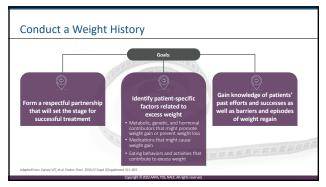
Apply Obesity-specific Components to a History and Physical Exam

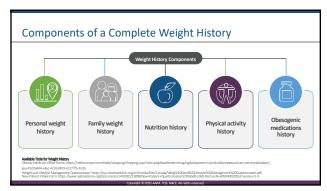
14

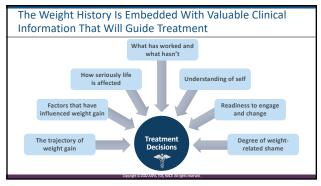


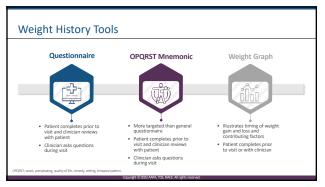





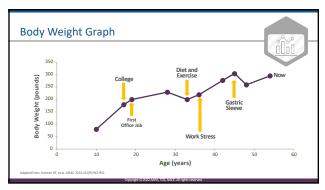


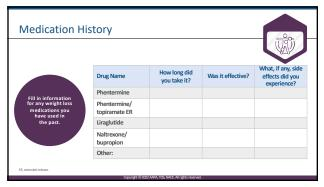








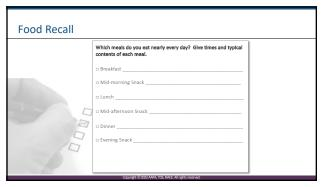








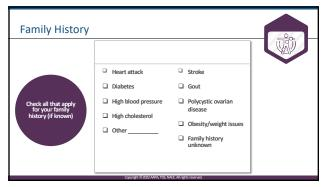


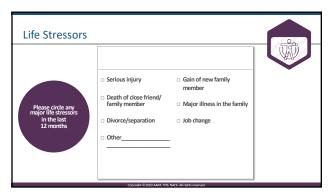


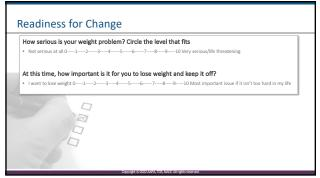











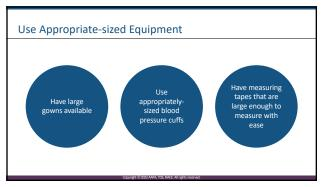


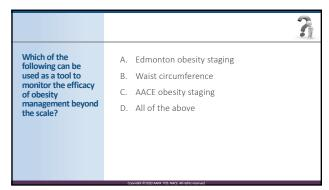






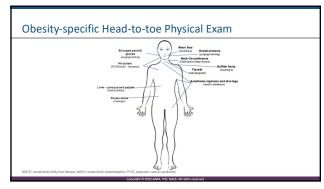


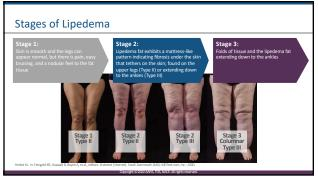







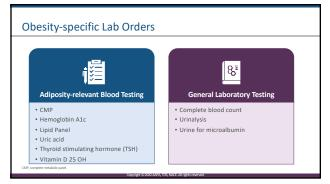
### Patient should be standing with arms hanging at his/her sides Place tape measure on bare skin with measuring tape that doesn't easily stretch Locate upper hip bone and top of the right iliac crest Place tape parallel to floor around abdomen through top of left iliac crest Keep tape snug, but not tight Measure at end of expiration






## Diagnosis of Lipedema Defining Characteristics Affects mostly women Occur at puberty, affer childbirth, and Arms are affected in 80% of individuals Disproportion of lipedema fat on the lower body vs. the truty, waist appears normal in the absence of obesity with the control of the cont







Referrals	
- Hereirais	
Coowdat & 2022 AAPA, TOE, NACE, All rights reserved.	<b>-</b>
46	
	7
Potential Referrals	
Sleep specialist	_
Endocrinologist	
Physical therapist	
Exercise physiologist     Psychologist	
Psychiatrist	
Obesity medicine specialist Etc	
These are being driven by your thorough history and physical!	
Copyright W 2002 AMPA, TOS, TAVEL AN rights reserved.	
47	
	_
Other Potential Screening Tools	
These can help to determine if further referrals are needed:	
Adverse Childhood Event (ACE)     Bipolar screening: Mood Disorder Questionnaire	
Adverse Childhood Event (ACE)     Bipolar screening: Mood Disorder Questionnaire     Depression screening: PHQ9	
Bipolar screening: Mood Disorder Questionnaire     Depression screening: PHQ9     Binge eating screening: BED7	
Bipolar screening: Mood Disorder Questionnaire     Depression screening: PHQ9	
Bipolar screening: Mood Disorder Questionnaire     Depression screening: PHQ9     Binge eating screening: BED7	

Identify a Patient's Stage of Obesity

